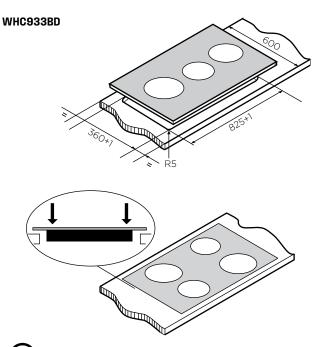


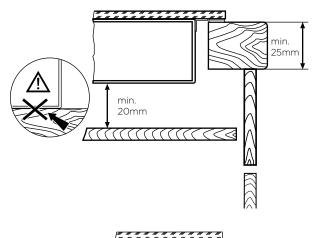
90cm electric cooktop

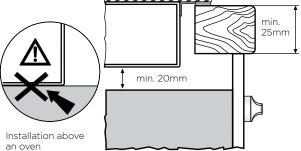
WHC933BD



(i) IMPORTANT

It is recommended to centre the bench cutout with equal distance front and back as shown but the product has also been certified to be installed with no clearance between the rear edge of the cooktop glass and rear wall if required. In doing so, installers still need to leave sufficient clearance to take into account that the glass dimensions are larger than the cut out.





Product WxDxH (mm)	900 x 410 x 51
Cut-out WxD (mm)	825 x 360
Cut-out wxD (mm)	825 X 360

IMPORTANT

These dimensions are a guide only. All measurements are in millimetres (mm). For complete installation instructions, refer to the manual provided with product.

© 2023 Electrolux Home Products Pty Ltd. ABN 51 004 762 341. WDIM_Aspire_Apr23